Art. No: 418092 Ed. 3 January 2007



Overall Lenght: 115 cm

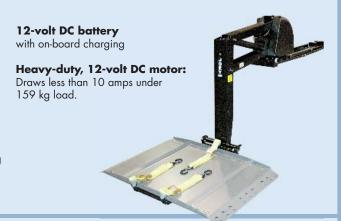
Overall width: 112 cm

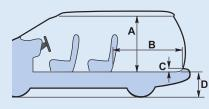
Overall height: 97 cm

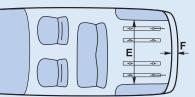
Unit weight: 75 kg

Platform Size: 69 cm x 112 cm

Max. Lifting Capacity: 159 kg







A 102 cm min. Floor ceiling and/or height of cargo opening for Joey tower only. Additional clearence may be required for scooter or

B 112 cm min. Inside edge of door sill to middle seats.

C 5 cm max. Sill height.

D 69 cm max. Floor of van to ground.

E 114 cm min. Between wheel housings and/or width of

cargo opening for the Joey platform only.


F 33 cm max. Inside edge of door sill to outside

Please find more information on www.autoadapt.com



Autoadapt AB, Hedeforsvägen 6, S-443 61 Stenkullen, Sweden Tel: +46 (0)302 558 20 Fax: +46 (0)302 558 29 E mail: contact@autoadapt.se www.autoadapt.com

Autoadapt UK Ltd, Unit 4, Windsor Industrial Estate, Rupert Street, Aston, B7 4PR Birmingham, UK Phone: 0121 3335170 Fax: 0121 3596194 E mail: contact@autoadapt.co.uk www.autoadapt.co.uk



JOEY LIFT®

An easy way of stowing your power wheelchair









JOEY LIFT®

A minimum of muscle power is needed

The Joey platform lift demands very little effort from the user - just drive on to the platform, secure the wheelchair or scooter, press the hand control button and the job is done.

This is the ideal wheelchair stower for people with reduced muscle abilities. The Joey lift will make it very easy for you to bring the wheelchair/scooter along.

mable to meet a user's needs.





Safety

The Joey platform wheelchair lift is crash tested and CE-marked.



- The lift has a manual back-up system.
- When the lift platform is in the inside docked position (and ready to charge), a green led will shine to indicate this.
- An obstruction sensor makes sure no foreign object interferes with the lifts movement inside the vehicle.



Platform is in the inside docked position.

The vertical and horizontal speed is program-

An easy way of loading/unloading your wheelchair



Secure before loading

Secure the wheelchair while placed on the platform outside the vehicle. This is a big advantage as it is much easier to reach there. You can forget about crawling inside the compartment searching for securement belts.



Once the wheelchair is secured to the platform you just press the hand control button and the lift does all the work.

Heavy weight capacity

The Joey has a capacity of loading wheelchairs or scooters weighing up to 159 kg. The lift has its own power source of a 12 V rechargeable battery. It draws less than 10 amps under maximum load.



Only one button to operate the lift

Fully powered operation with only one button to press.



The compact rail design uses only the third row seat fixings in the floor.

Safety plate obstruction sensor.

Smart installation

The Joey lift uses the third seat row floor pockets for mounting. The compact rail design maintains all 2nd row seating.

The installation leaves the vehicle intact without any interference in the vehicle construction.

Retractable belts

Retractable belts are available as option.



Bear in mind that retractable belts add to the platform measure at the rear end.

For uneven surfaces

The Joey platform is angle adjustable and



adapts to uneven, slightly sloping ground. It is self-leveling up to 5 degrees.